

## **2200 SERIES VACUUM CONVEYOR** Special Capabilities Specification Sheet

975 Cottonwood Ave., PO Box 20, Hartland, Wisconsin 53029-0020, USA | www.dorner.com | info@dorner.com

## VACUUM CONVEYORS

Vacuum conveyors are made by perforating the belt and drawing air through grooves in the bed of a standard conveyor.

- Holds flat parts of any material fast to the belt
- Ideal for elevation changes or part holding
- Can be used in upside down applications
- Vacuum area required is designed per application
- A variety of vacuum sources can be used

## 2200 Series Conveyor Specifications

- Aluminum Extruded Frame with T-slot Construction
- Sealed Ball Bearings
- V-Guided and Non-V-Guided Compatible
- Rack and Pinion Belt Tensioning
- End and Center Drive Compatible
- Conveyor Widths: 2.75" (70 mm) to 24" (610 mm) wide
- Conveyor Lengths: End Drive = 2' (610 mm) to 18' (5,486 mm) Center Drive = 2' (610 mm) to 24' (7,315 mm)
- Speed Capacity: up to 264 ft/min (81 m/min) Reference Full Specification Catalog or www.dorner.com for conveyor details.

#### **Application Notes:**

- 1. Products being conveyed on a vacuum conveyor must be placed in physical contact with the belt to create a seal.
- 2. Do not attempt to accumulate product on a vacuum conveyor.
- 3. Do not use in an application with powder or liquid.

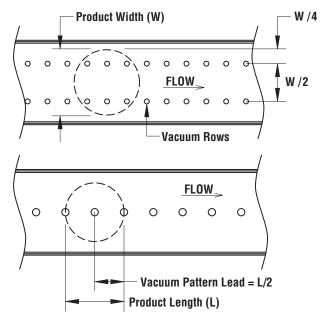
## VACUUM SPECIFICATIONS

#### • Rows:

Generally (1) row of vacuum is used for products 2" (51 mm) wide or less (2) rows or more should be used for larger width product row spacing

### • Vacuum Pattern Lead:

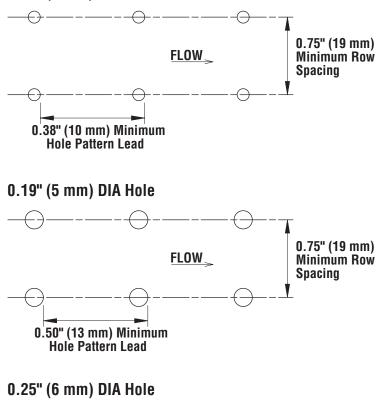
The lead on the vacuum holes should be placed so a minimum of (2) hole patterns are on the product at all times

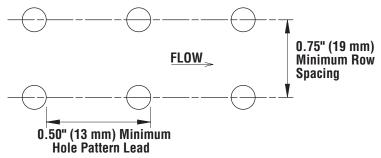




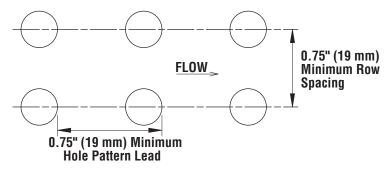
#### • Vacuum Pattern Options

#### 0.12" (3 mm) DIA Hole





#### 0.38" (10 mm) DIA Hole



### **Recommended Belt Types**

#### Type 03 FDA High Friction

For rigid parts like plastic caps, plastic bottles, ceramic wafers, glass ware, etc.

#### **Type 06 Electrically Conductive Belt** For thin product like paper, light cardboard, cloth, plastic film, etc.

## **Special Capabilities Specification Sheet**

#### Vacuum Ports:

Vacuum is drawn through the side frame of the conveyor 2.1" (53 mm) 0.D. fitting for standard 2" (51 mm) vinyl tubing

#### • Number of Vacuum Ports:

The number of vacuum ports is determined by the vacuum hole selected, the hole pattern and the number of vacuum rows

Number of Ports =  $\begin{bmatrix} (Area) (Zone Length) (Rows) \\ (3) (Lead) \end{bmatrix} (Round Up)$ 

Where:

Area = Area of Vacuum holes (in<sup>2</sup>) 0.12" (3 mm) Hole Pattern = 0.012 in<sup>2</sup> 0.19" (5 mm) Hole Pattern = 0.028 in<sup>2</sup> 0.25" (6 mm) Hole Pattern = 0.049 in<sup>2</sup>

0.38" (10 mm) Hole Pattern = 0.110 in<sup>2</sup>

Zone Length = Length of Vacuum Zone (in) \*See dimensional drawing for details (page 5)

Rows = Number of Vacuum Rows

Lead = Vacuum Hole Pattern Lead (in)

#### **Example:**

10" (254 mm) wide by 12' (3,658 mm) Long 2200 Series End Drive Conveyor with (3) rows of 0.12" (3 mm) DIA holes with a 1.0" (25 mm) lead.

Number of Ports =  $\frac{(.012)(144'' - 6.3'')(3)}{(3)(1.0)} = \frac{(.012)(137.7)(3)}{(3)(1.0)} = \frac{4.96}{3.0} = 1.7$  (Round Up)

#### Number of Ports = 2

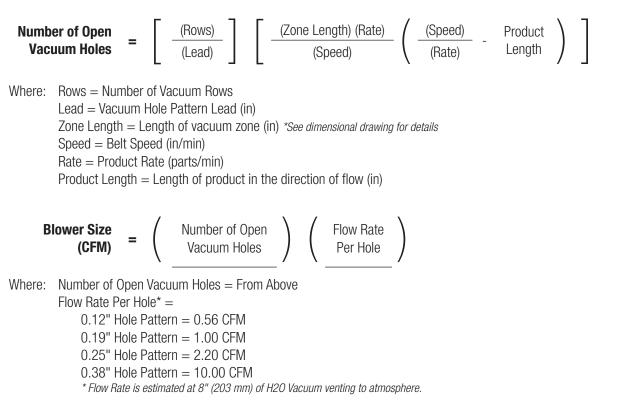
\* 6.3" (160 mm) = 2200 Series No Vacuum Zones, see page 5 & 6





### Vacuum Source

- · Vacuum source is provided by a regenerative vacuum blower
- An inlet filter, muffler and exit relief valve is recommended
- Plumbing is done thru vinyl tubing
- The size of the vacuum blower is determined by the total area of vacuum holes open during product running, pressure required to hold the product and the seal of the product to the conveyor belt



| /acuum Blower Size               |           |                     |          |             |
|----------------------------------|-----------|---------------------|----------|-------------|
| Blower CFM (at 15" (381 mm) H20) | Blower hp | Blower Volts Blower | Phase/Hz | Blower Amps |
| 68                               | 1.0       | 230 / 460           | 3 / 60   | 3.2 / 1.6   |
| 125                              | 2.5       | 230 / 460           | 3 / 60   | 6.9 / 3.45  |
| 180                              | 3.5       | 230 / 460           | 3 / 60   | 8.8 / 4.4   |

Note: Multiple blowers may be required for large applications. Testing of product is recommended to verify Vacuum pressure required and blower size.

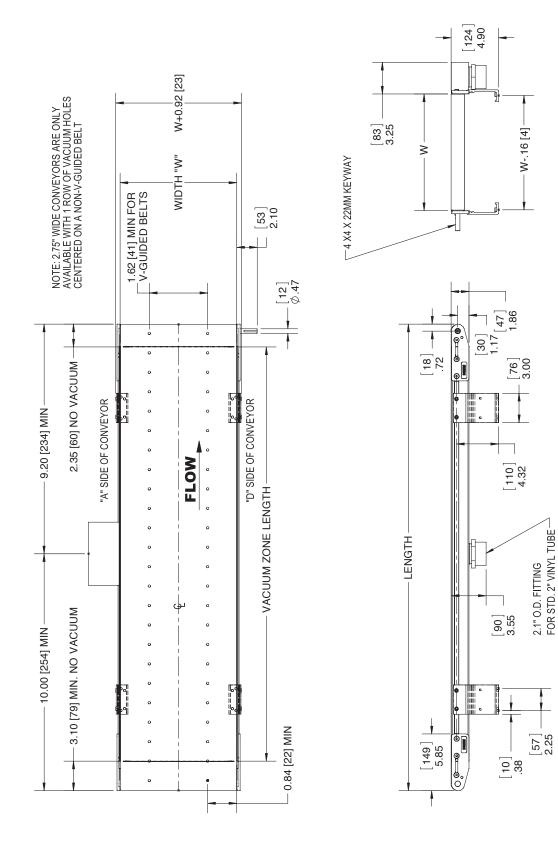
#### **Example:**

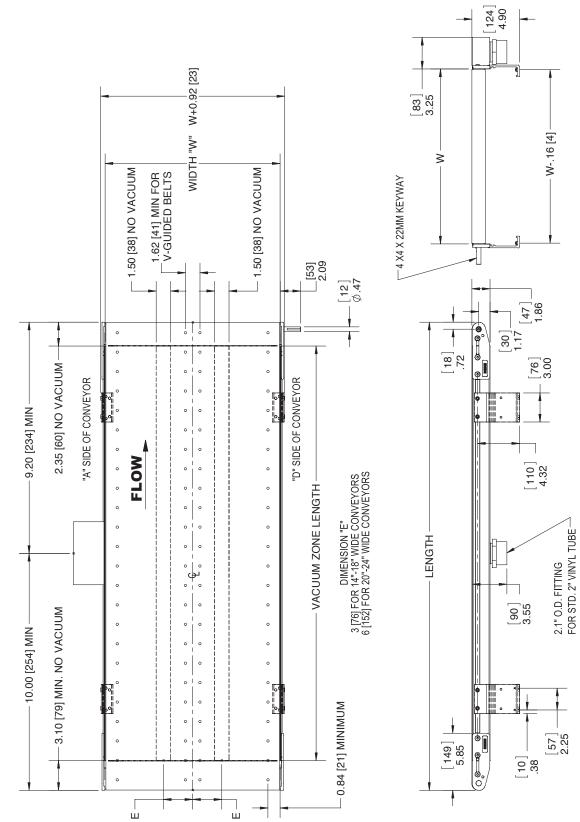
10" (254 mm) wide by 12' (3,658 mm) long 2200 Series End Drive Conveyor with (3) rows of 0.12" (3 mm) DIA holes on 1.0" (21 mm) lead, 12" (305 mm) long product, 30 parts/minute rate, and 50 ft/min (15 m/min) belt speed

Number of Open Vacuum Holes
 =
 
$$\left[\frac{3}{1.0}\right]$$
 $\left[\frac{(137.7)(30)}{50(12)}\left(\frac{50(12)}{30} - 12\right)\right]$ 
 =
 165.24 = 165 holes

 Blower Size (CFM)
 =
 (165 holes) (.56 CFM)
 =
 92.5 CFM
 Therefore, use a 2.5 hp Blower

## Dimensions & Vacuum Layout (2.75" (70 mm) - 12" (305 mm) Wide):





## Dimensions & Vacuum Layout (14" (356 mm) - 24" (610 mm) Wide):

© 2016 Dorner Mfg. Corp. | Part Number 851-763 0516 Rev B. | D.O.

### **Profiles:**

- Product guiding is generally not required or recommended
- All 2200 Series profiles are applicable
- See Full Specifications Catalog or www.dorner.com for details

### **Belting:**

• Standard Belting: Type 03 or Type 06 Belt is recommended

#### **Type 03 FDA High Friction**

For rigid parts like plastic caps, plastic bottles, ceramic wafers, glass ware, etc.

#### **Type 06 Electrically Conductive Belt**

For thin product like paper, light cardboard, cloth, plastic film, etc.

- Belt must be finger spliced
- See Full Specifications Catalog or www.dorner.com for details

## Mounting Packages & Gearmotors:

- All 2200 series Mounting Packages and Gearmotors are applicable
- See Full Specifications Catalog or www.dorner.com for details

### **Support Stands:**

- All 2200 Series Support Stands are applicable.
- See Full Specifications Catalog or www.dorner.com for details



# **REQUEST FOR QUOTE**

FAX COMPLETED FORMS TO 800.369.2440 or 262.367.5827 or email directly to your team or customerservice@dorner.com

975 Cottonwood Ave., PO Box 20, Hartland, Wisconsin 53029-0020, USA www.dorner.com | info@dorner.com

| Contact Nama  | Project Name:  |
|---------------|----------------|
| Contact Name: | Project Name:  |
| Company Name: | DTools Cong #: |
| Email:        | Phone:         |
| Address:      |                |

| The Basics  |            |            |            |
|---|------------|------------|------------|
|   | Conveyor 1 | Conveyor 2 | Conveyor 3 |
| Belt Widths   |            |            |            |
| Conveyor Lengths  |            |            |            |
| Drive Position (side, bottom, top, center)  |            |            |            |
| Drive Location<br>(C & B reduce load capacity 66%) $\begin{bmatrix} C & A \\ B & D \end{bmatrix}$ |            |            |            |
| Belt Requirements (Flat or Cleated)<br>(if unsure, describe application)                          |            |            |            |
| Cleat Height (if needed) (see catalog for types)  |            |            |            |
| Cleat Spacing (if needed)   |            |            |            |
| Profile / Guiding type (see catalog)  |            |            |            |
| Top of Belt Heights from Floor (if stands are required)<br>(Infeed and Outfeed)                   |            |            |            |
| Belt Speed (fixed/variable) (Feet per Minute) or<br>(Parts per Minute)                            |            |            |            |
| For Variable Speed: DC or VFD?  |            |            |            |
| Input Voltage / Phase / HZ  |            |            |            |
| Stands Needed? Casters or Fixed Feet?   |            |            |            |
| Curves and LPZ models: attach a sketch with critical dimensions.                                  |            |            |            |
| Maximum load on conveyors   |            |            |            |
| Will parts accumulate? (Stop while belt continues to run)   |            |            |            |
| Describe how the products are presented to & discharged from conveyor                             |            |            |            |
| The Product   |            |            |            |
| Product Description (shape, material, unique features, sharp edges, fragile, etc)                 |            |            |            |
| Product Dimensions & orientation on the belt  |            |            |            |
| Part Temperature  |            |            |            |
| Part Weight   |            |            |            |
| The Environment   |            |            |            |
| Room temperature or operating temperature near conveyor, if unusual                               |            |            |            |
| Describe any chemicals, lubricants, etc. to contact conveyors?                                    |            |            |            |
| Wash down or wipe down? High pressure? (Over 60 psi)?   |            |            |            |

| Application Description / Additional Inf  | formation                     |            |            |
|---|-------------------------------|------------|------------|
|   | Conveyor 1                    | Conveyor 2 | Conveyor 3 |
| Enter any other pertinent information here  |                               |            |            |
| Common modifications and additional   | information needed.           |            |            |
| Magnetic & Vacuum Conveyors   |                               |            |            |
| How are products presented to the conveyor?   |                               |            |            |
| How are products to be removed from conveyor?   |                               |            |            |
| Angle of incline/decline, if any?   |                               |            |            |
| What function is the conveyor expected to perform?  |                               |            |            |
| Are product samples available for testing?  |                               |            |            |
| Specific zone length requirements?  |                               |            |            |
| What forces must the magnets or vacuum resist?  |                               |            |            |
| Common Drive Conveyors  | I                             | I          | I          |
| Size of free & clear gaps<br>required between conveyors   |                               |            |            |
| Quantity of conveyors to be common driven   |                               |            |            |
| Backlit Conveyors   |                               |            | l          |
| LED light source type (light color, brightness, etc)  |                               |            |            |
| Zone length   |                               |            |            |
| Zone location along conveyor length   |                               |            |            |
| from tension end $\begin{bmatrix} C & \\ B & \\ \end{bmatrix} \xrightarrow{C} & \\ D & \\ D & \\ \end{bmatrix}$ |                               |            |            |
| Switch plate location   |                               |            |            |
| (must be within 12" of the light) $\begin{array}{c} c\\ B\\ \end{array}  A\\ D\end{array}$                      |                               |            |            |
| Additional Output Shaft   |                               |            |            |
| Position on conveyor<br>(A, B, C, D) $\xrightarrow{C} \xrightarrow{A} D$  |                               |            |            |
| Required shaft dimensions   |                               |            |            |
| How is shaft to be used?  |                               |            |            |
| Guiding   |                               |            | I          |
| Height from top of belt   |                               |            |            |
| Required width for product  |                               |            |            |
| Lane spacing (if any)   |                               |            |            |
| Material requirements   |                               |            |            |
| How is guiding to be used (create simple lanes, product positioning, etc) ?                                     |                               |            |            |
| Metal Free Zone Conveyors   |                               |            |            |
| Length of zone  |                               |            |            |
| Why is zone needed (metal detection, X-Ray, etc)  |                               |            |            |
| Complex Projects  |                               |            |            |
| For sophisticated projects, please provide as much of the follow  | wing information as possible. |            |            |
| Layout drawings   |                               |            |            |
| Process / sequence of operation descriptions  |                               |            |            |
| Control requirements  |                               |            |            |
| Machine interface needs   |                               |            |            |
| Sample products   |                               |            |            |
| Factory acceptance test requirements  |                               |            |            |
| Installation requirements   |                               |            |            |

© 2016 Dorner Mfg. Corp. | Part Number 851-820 Rev A | D.O.

| Contact Name: | Project Name:  |  |
|---------------|----------------|--|
| Company Name: | DTools Cong #: |  |
| Email:        | Phone:         |  |
| Address:      |                |  |

|  | <br> |  |
|--|------|------|------|------|------|------|------|------|------|------|------|------|------|------|--|
|  |      |      |      |      |      |      |      |      |      |      |      |      |      |      |  |
|  |      |      |      |      |      |      |      |      |      |      |      |      |      |      |  |
|  | <br> |      | <br> | <br> |      | <br> |      |      |      |      | <br> |      |      |      |  |
|  | <br> |      | <br> | <br> | <br> | <br> |      | <br> |      |      | <br> |      |      |      |  |
|  | <br> |      | <br> | <br> | <br> | <br> |      | <br> |      |      | <br> |      |      |      |  |
|  |      |      |      |      | <br> |      |      | <br> |      |      |      |      |      |      |  |
|  |      |      |      |      |      |      |      |      |      |      |      |      |      |      |  |
|  |      |      |      |      |      |      |      |      |      |      |      |      |      |      |  |
|  |      |      |      |      |      |      |      |      |      |      |      |      |      |      |  |
|  |      |      |      |      |      |      |      |      |      |      |      |      |      |      |  |
|  |      |      |      |      |      |      |      |      |      |      |      |      |      |      |  |
|  |      |      |      |      |      |      |      |      |      |      |      |      |      |      |  |
|  |      |      |      |      |      |      |      | <br> |      |      |      |      |      |      |  |
|  | <br> |      | <br> | <br> | <br> |      |      | <br> |      |      |      |      |      |      |  |
|  |      |      |      |      | <br> |      |      | <br> |      |      |      |      |      |      |  |
|  |      |      |      |      | <br> |      |      | <br> |      |      |      |      |      |      |  |
|  |      |      |      |      |      |      |      |      |      |      |      |      |      |      |  |
|  |      |      |      |      |      |      |      |      |      |      |      |      |      |      |  |
|  |      |      |      |      |      |      |      |      |      |      |      |      |      |      |  |
|  |      |      |      |      |      |      |      |      |      |      |      |      |      |      |  |
|  |      |      |      |      | <br> |      |      |      |      |      |      |      |      |      |  |
|  | <br> |      | <br> | <br> | <br> | <br> |      | <br> |      | <br> | <br> | <br> |      |      |  |
|  |      |      |      |      | <br> |      |      | <br> |      |      |      |      |      |      |  |
|  | <br> |      | <br> | <br> | <br> |      |      | <br> |      |      | <br> |      |      |      |  |
|  |      |      |      |      |      |      |      |      |      |      |      |      |      |      |  |
|  |      |      |      |      |      |      |      | <br> |      |      |      |      |      |      |  |
|  |      |      |      |      |      |      |      |      |      |      |      |      |      |      |  |
|  |      |      |      |      |      |      |      |      |      |      |      |      |      |      |  |
|  |      |      |      |      |      |      |      |      |      |      |      |      |      |      |  |
|  | <br> |      |      |      |      | <br> |      | <br> |      |      |      |      |      |      |  |
|  |      |      |      |      |      |      |      |      |      |      |      |      |      |      |  |
|  |      |      |      |      |      |      |      | <br> |      |      |      |      |      |      |  |
|  |      |      |      |      |      |      |      | <br> |      |      |      |      |      |      |  |
|  |      |      |      |      |      |      |      |      |      |      |      |      |      |      |  |

|          |  |  | <br> |  | <br> | <br> |  | <br> |  |  |      |  |  |  |        |
|----------|--|--|------|--|------|------|--|------|--|--|------|--|--|--|--------|
|          |  |  |      |  |      |      |  |      |  |  |      |  |  |  |        |
|          |  |  |      |  |      |      |  |      |  |  |      |  |  |  |        |
|          |  |  |      |  |      |      |  |      |  |  |      |  |  |  |        |
| <u> </u> |  |  |      |  |      |      |  |      |  |  |      |  |  |  |        |
|          |  |  |      |  |      |      |  |      |  |  |      |  |  |  |        |
|          |  |  |      |  |      |      |  |      |  |  |      |  |  |  |        |
|          |  |  |      |  |      |      |  |      |  |  |      |  |  |  |        |
|          |  |  |      |  |      |      |  |      |  |  |      |  |  |  |        |
|          |  |  |      |  |      |      |  |      |  |  |      |  |  |  |        |
|          |  |  |      |  |      |      |  |      |  |  |      |  |  |  |        |
|          |  |  |      |  |      |      |  |      |  |  |      |  |  |  |        |
|          |  |  |      |  |      |      |  |      |  |  |      |  |  |  |        |
|          |  |  |      |  |      |      |  |      |  |  |      |  |  |  |        |
|          |  |  | <br> |  |      |      |  |      |  |  | <br> |  |  |  |        |
|          |  |  |      |  |      |      |  |      |  |  |      |  |  |  |        |
|          |  |  |      |  |      |      |  |      |  |  |      |  |  |  |        |
|          |  |  |      |  |      |      |  |      |  |  |      |  |  |  |        |
|          |  |  |      |  |      |      |  |      |  |  |      |  |  |  |        |
|          |  |  |      |  |      |      |  |      |  |  |      |  |  |  |        |
|          |  |  |      |  |      |      |  |      |  |  |      |  |  |  |        |
|          |  |  |      |  |      |      |  |      |  |  |      |  |  |  |        |
|          |  |  |      |  |      |      |  |      |  |  |      |  |  |  |        |
|          |  |  |      |  |      |      |  |      |  |  |      |  |  |  |        |
|          |  |  |      |  |      |      |  |      |  |  |      |  |  |  |        |
|          |  |  |      |  |      |      |  |      |  |  |      |  |  |  | $\neg$ |
| <u> </u> |  |  |      |  |      |      |  |      |  |  |      |  |  |  |        |
| <u> </u> |  |  |      |  |      |      |  |      |  |  |      |  |  |  |        |
|          |  |  |      |  |      |      |  |      |  |  |      |  |  |  |        |
|          |  |  |      |  |      |      |  |      |  |  |      |  |  |  |        |
| <u> </u> |  |  |      |  |      |      |  |      |  |  |      |  |  |  |        |
|          |  |  |      |  |      |      |  |      |  |  |      |  |  |  |        |
|          |  |  |      |  |      |      |  |      |  |  |      |  |  |  |        |