

DORNER CONVEYOR ASSEMBLY QUICK START GUIDE

Conveyors are labeled on one side from the drive end towards the idler end:



Red =2200 Series



All Stainless Steel Series

Green = 3200 Series Belted



SmartFlex® and 2200 Precision Move Dual Strand Conveyors

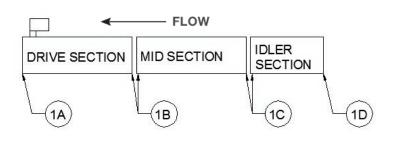


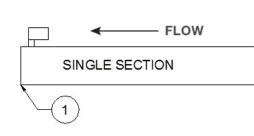


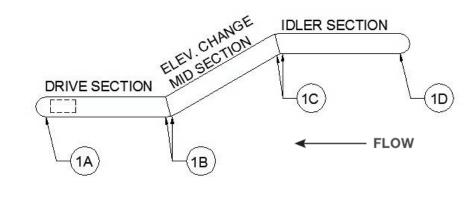
Orange = **Engineered to Order** (75xxxxxx part number)

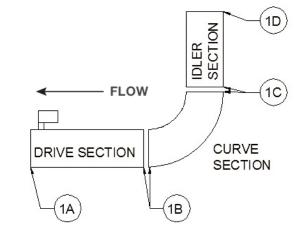
Exceptions: Single section conveyors or conveyors left fully assembled for shipment do not have letters. 1100 & 4100 Series conveyors are not labeled as they always ship fully assembled.

SECTION LABELING EXAMPLES









Conveyor Order Example:

1st stainless conveyor built for order — Blue 1A, 1B, 1C, 1D, etc. 2nd stainless conveyor built for order – Blue 2A, 2B, 2C, 2D, etc. 1st 2200 conveyor built for order – Red 1A, 1B, 1C, 1D, etc.

Accessories will match the conveyor number. If accessories are section specific, they will match section letter(s).

Example: Every piece of cut guiding on conveyor 1 is the same. There will be no section letters on the guiding, only the conveyor number will be present.

For additional details please refer to the conveyor manual.

DORNER MFG. CORP. PO Box 20 • 975 Cottonwood Ave. Hartland, WI 53029 USA

INSIDE THE USA TEL: 800.397.8664

OUTSIDE THE USA TEL: 262.367.7600

www.dorner.com info@dorner.com







